

Russian electronic visa fill in instruction

Be advised that you can apply for your electronic visa not earlier than 20 days, but not later 4 days prior to you departure.
After entering this website - <https://evisa.kdmid.ru/en-US/Home/Index> - you have to specify your nationality and visit area

[Home](#) [Instruction](#) [Retrieve application](#) [Check status](#) [Contacts](#)

Welcome to the special-purpose website of the Consular Department of the Ministry of Foreign Affairs of the Russian Federation for obtaining electronic visas. Here you can apply for an electronic visa to enter the Far Eastern Federal District and Kaliningrad Oblast.

Please read the following information carefully before you begin to fill in an e-visa application form.

Nationality*

Choose your nationality...

Please specify the issuing country of the passport that will be used to enter the Russian Federation.

Visit area*

Choose area...

Choose an area you are going to visit

E-visa characteristics of and conditions for issuing an e-visa

1. An electronic visa to enter the Far Eastern Federal District can only be obtained by nationals of the following [states](#), listed by the Government of the Russian Federation.
2. An e-Visa to enter Kaliningrad Oblast can only be obtained by nationals of the [countries](#) listed by the Government of the Russian Federation.
3. An e-visa is free. Invitations, hotel booking confirmations or any other documents that confirm the purpose of your journey to the Russian Federation are not required for an e-visa. The time period for issuing an e-visa is no longer than 4 calendar days from the date of submission of the complete application.
4. E-visa can be used for entering and leaving the Russian Federation at the following checkpoints at the national border of the Russian Federation in the Far Eastern Federal District and Kaliningrad Oblast:
 - air border checkpoints "Kaliningrad (Khrabrovo)", "Vladivostok (Knevichi)", "Petropavlovsk-Kamchatsky (Yelizovo)", "Blagoveshchensk", "Khabarovsk (Novy)", "Yuzhno-Sakhalinsk (Khomutovo)", "Anadyr (Ugoiny)", "Ulan-Ude (Muhino)", "Chita (Kadala)";
 - maritime border checkpoints "Kaliningrad" (checkpoints in the cities of Kaliningrad, Baltiysk and Svetly), "Vladivostok", "Zarubino", "Petropavlovsk-Kamchatsky", "Korsakov", "Posyet";
 - railway border checkpoints "Mamonovo", "Sovetsk", "Pogranichny", "Khasan", "Makhalino";
 - automobile border checkpoints "Bagrationovsk", "Gusev", "Mamontovo (Grzechotki)", "Mamontovo (Gronowo)", "Morskoje", "Pogranichny", "Sovetsk", "Chernyshevskoye", "Poltavka", "Turiy Rog".
5. E-visa is a single-entry visa and issued for 30 calendar days from the date of its issuance. The permitted stay in the Russian Federation with an e-visa is up to 8 days starting from the date of entry, within its validity period. E-visa validity and/or the permitted stay under it cannot be extended.

ATTENTION! The allowed period of stay in the Russian Federation of up to 8 days under an e-visa does not imply that one can stay for the entire 100 hours (24 hours multiplied by 4).

As for the visit area you can choose from the following

1) Primorsky krai

- air checkpoint «Vladivostok (Knevichy Airport, VVO)»;
- naval checkpoints «Vladivostok», «Zarubino», «Posiet»;
- railroad checkpoints «Pogranichny», «Khasan», «Makhalino»;
- automobile checkpoints «Poltavka», «Turiy Rog».

2) Sakhalin Oblast

- air checkpoint «Yuzhno-Sakhalinsk (Khomutovo Airport, UUS)»;
- naval checkpoint «Korsakov».

3) Kamchatka Krai

- air checkpoint «Petropavlovsk-Kamchatsky (Yelizovo Airport, PKC)»;
- naval checkpoint «Petropavlovsk-Kamchatsky».

4) Amur Region

- air checkpoint «Blagoveschensk» (BQS).

5) Khabarovsk Krai

- air checkpoint «Khabarovsk (Novy Airport, KHV)».

6) Chukotka Autonomous Okrug

- air checkpoint «Anadyr (Ugolny Airport, DYR)».

7) Republic of Buryatia

- air checkpoint «Ulan-Ude (Muhino, UUD)».

8) Zabaykalsky Krai

- air checkpoint «Chita (Kadala, HTA)»

9) Kaliningrad Oblast

- air checkpoint «Kaliningrad (Khrabrovo, KGD)»;
- naval checkpoint «Kaliningrad (checkpoints in the cities of Kaliningrad, Baltiysk and Svetly)»;
- railroad checkpoints «Mamonovo», «Sovetsk»;
- automobile checkpoints «Bagrationovsk», «Gusev», «Mamonovo (Grzechotki)», «Mamonovo (Gronowo)», «Morskoje», «Pogranichny», «Sovetsk», «Chernyshevskoye».

Saint-Petersbourg:

- air checkpoint «Pulkovo airport (LED)»

Leningrad region:

- naval checkpoints: «Vysotsk», «Big port of Saint Petersburg (Marine station section)», «Passenger port Saint Petersburg»;
- **railroad checkpoints not available for the moment;**
- automobile checkpoints: «Ivangorod», «Torfyanovka», «Brusnitchnoe», «Svetogorsk»;
- pedestrian checkpoint: «Ivangorod»

Then go to the page bottom, put three ticks and press
“Fill out a new application form” button

After sending your application:

You can use this site to follow up on the status of your application. Once a relevant decision is taken, the status of your application will be changed to “Visa issued” or “Visa denied”. You will be able to download a PDF file with the information concerning the decision on the application thereafter. Automatic messages concerning the status of your application and the decision thereon as well as detailed instructions for further steps will be sent to your personal e-mail.

Download and print the notification with your e-visa. Otherwise, save the information set out in the notification, so that you could visually present it to representatives of a transport company when getting on a vehicle and passport control officers at a national border checkpoint when entering the Russian Federation.

IMPORTANT NOTE: Do not save the PDF file with the result of your application examination on the computer that can be accessed by those who have no permission to view or record your personal data. If you save the file to the hard drive of a public computer, for instance, in an Internet café or a library, other users may find and open it.

If you have not received a notification of e-visa grant or e-visa refusal within four days, you can apply for a visa as per standard procedure at a diplomatic mission or consular office of the Russian Federation.

ATTENTION! Notification of e-visa grant does not guarantee your entry into the Russian Federation. You can be denied entry at a border crossing point should the circumstances referred to in Federal Law No. 114 FZ "On the Procedure of Exit from the Russian Federation and Entry into the Russian Federation" of August 15, 1996 arise.



I am aware of the conditions of the e-visa issuance and the rules of entry, stay and exit with an e-visa



I agree to the automatic processing, transfer and storage of data provided in the application for e-visa purposes.



I agree to receive automatic messages sent to my personal e-mail address concerning the status of my application and the decision thereon as well as detailed instructions for further steps.

Fill out a new application form

Next, you have to write your e-mail, confirm it, set-up a password and confirm it,
enter text displayed on the image. Then press “Next” button.

Please, be advised that fields with red star are mandatory to fill in.

[Home](#) [Instruction](#) [Retrieve application](#) [Check status](#) [Contacts](#)

Application ID: 95111-86888-06095


Enter your password

Your email*
 ← Please indicate your email address

Confirm your personal email*
 ←

Password
 ← If there are technical issues with the system, or you want to complete your application some other time, you can save your work and later, start where you left off. In order to access your application later, however, you will need: (1) your Application ID, and (2) the password that you will enter on this page.

Confirm password
 ← Enter the password confirmation



[Refresh](#)

Enter text displayed on the image
 ← Enter the writing from the picture and press "Submit". If the symbols are difficult to make out, refresh the page

[Next](#)

The application form include several groups of questions.

1. Personal details

Please, enter your personal data as in your foreign passport.

Important info for Taiwan residents: You should enter **as shown in your passport (with decimal or separate as shown below), but not joined-up**, otherwise you won't be able to board the airplane or enter Russia. Please, don't enter your "Also known as" name, your application will not be accepted at the airport registration counter as well.

Application ID: 95111-86888-06095
1 of 7: Personal details

Personal details

Visit details

Documents details

Contacts and occupation

Relatives details

Photos

Summary

Nationality*

Taiwan, China

Please specify the issuing country of the passport that will be used to enter the Russian Federation.

Surname (as in passport)*

LIN

Enter your surname using letters of the English alphabet, as shown in your passport

First name, middle names, patronymic names (as in passport)*

MEI HUA

Enter your first name(s), middle name(s) and/or patronym, using letters of the English alphabet, as shown in your passport

Have you ever had other names (maiden name, pseudonym, holy order etc.)?*

no

If you ever used other names (maiden name, pseudonym, holy order etc.) you must enter them. You should only enter one name in each field. To enter other names please use the option "Add"

Sex*

female

Enter your gender

Date of birth*

01.01.1988

Enter your date of birth, as shown in your passport

Your place of birth*

Taipei

Enter your place of birth, as shown in your passport

Next

When finished, press “Next” button. You are able to save a draft of your app form, please press “Save draft” button if needed.

2. Visa details

In this section, please, choose purpose of the visit, visit area, date of entry, type of accommodation (hotel or individual), hotel or individual address, phone and e-mail (if available). If you entered Russia before, please, specify you last trip details.

Personal details

Visit details

Documents details

Contacts and occupation

Relatives details

Photos

Summary

Purpose of visit

Tourist

Select your purpose of visit from the list

Visit area*

Primorsky Krai

Choose an area you are going to visit

Date of entry into Russia*

02.10.2019

Enter your intended date of entry to Russia in "DD/MM/YYYY" format

Intended places of stay in the Russian Federation*

Type of accommodation *

Hotel

Name of the hotel/organization*

Azimut hotel

Address of the hotel/organization*

Vladivostok, Naberezhnaya, 10

Telephone number of the hotel/organization*

+7-423-241-28-08

Fax number of the hotel/organization (if available)

E-mail address of the hotel/organization (if available)

Add

Have you ever visited Russia?*

yes

Indicate whether you have been in Russia before. If the answer is yes, you will need to indicate how many times you were in Russia and the date of your last trip.


How many times have you been to Russia?*

Date of last trip to Russia*

Press “Next” button to continue.

3. Document details

Here, please, specify your travelling document info. If you hold ordinary passport, please choose “Tourist passport”.



The Ministry of Foreign Affairs of the Russian Federation
Consular department
Processing of an E-visa

English ▾

HomeInstructionRetrieve applicationCheck statusContacts

Application ID: 95111-86888-06095
3 of 7: Documents details

Personal details
Visit details
Documents details
Contacts and occupation
Relatives details
Photos
Summary

Type of passport*

Tourist passport ▾

Enter your passport type

Passport number*

350123456

Enter your passport number (including the series number)

Date of issue*

25.12.2017

Enter the date of issue of your passport in "DD/MM/YYYY" format

Date of expiry*

25.12.2027

Enter your passport expiration date in "DD/MM/YYYY" format

Previous

Next

Save draftCancel

When finished, press “Next” button to continue.

4. Contacts and occupation

In this section you have to specify you contact info and work info (if you work or has a permanent address)

The form is titled "Contacts and occupation" and is part of a larger application. It contains the following sections and fields:

- Personal details** (link)
- Visit details** (link)
- Documents details** (link)
- Contacts and occupation** (active link)
- Relatives details** (link)
- Photos** (link)
- Summary** (link)

Do you have a permanent residential address?*
yes

Your permanent address*
Taiwan, Taipei, Hsinyi Rd, Sec. 5, No. 2, floor 9

Your phone number
02-8780-3011

Your fax

Do you work (study) in the present time?*
yes

Name of employer*
MTC in Taipei

Work position*
Consular section chief

Employer address*
Taiwan, Taipei, Hsinyi Rd, Sec. 5, No. 2, floor 9

Work telephone*
02-8780-3011

Work fax

Work email

Navigation: Previous, Next (circled), Save draft, Cancel

If the answer is yes you will have to indicate the address of residence, telephone number and fax number.

Do you work (study) in the present time? If the answer is yes you will have to indicate the work address or place of study, position, address, telephone number, number of fax and email.

When finished, press “Next” button to continue.

5. Relatives in Russia

Please, specify if you have any relatives living in Russia.

If you do, then fill in basic info about them.

Personal details

Visit details

Documents details

Contacts and
occupation

Relatives details

Photos

Summary

Do you currently have relatives in Russia?*

yes

Relation degree*

Choose relation degree...

Surname*

First name

Date of birth*



Address*

Add

Answer "yes", if you currently have relatives in Russia. If the answer is yes, you must indicate them. You must only enter the information regarding one relative per field. In order to add information regarding other relatives, please use the option "Add"

Previous

Next

Save draft

Cancel

When finished, press “Next” button to continue.

6. Applicant photo

Please, upload your photo. Press “Add photo” button and choose the photo you want to add.

Adjust the photo, if needed

The screenshot displays the official website of the Ministry of Foreign Affairs of the Russian Federation, specifically the Consular department's E-visa processing interface. The header is dark blue with the Russian coat of arms on the left, the department name in the center, and a language selector (English) on the right. A navigation bar below the header contains links for Home, Instruction, Retrieve application, Check status, and Contacts. A light blue banner below the navigation bar shows the Application ID (95111-86888-06095) and the current step (6 of 7: Photos).

The main content area is divided into a left sidebar and a central workspace. The sidebar lists various application steps: Personal details, Visit details, Documents details, Contacts and occupation, Relatives details, Photos (highlighted in blue), and Summary. The central workspace is titled 'Applicant photo*' and contains a large rectangular placeholder for the photo. Below the placeholder is a blue 'Add photo' button. To the right of the placeholder, instructions state: 'Upload your digital color photo in the JPEG format. The photo must meet the following requirements.' At the bottom of the workspace, there are three buttons: 'Previous' (disabled), 'Next' (active and circled in black), and 'Cancel' (disabled).

© Consular department of MFA of Russia, 2019

When finished, press “Next” button to continue.

7. Summary

Here you will see all the info in one page. Please check out it again before submitting.

**Please, be advised that if you find any mistakes after submitting the application form,
you have to fill it again**

But before submitting on this summary page you will be able to edit all the info you specified before.

-
- ☒ I agree to the automatic processing, transfer and storage of data provided in the application for e-visa purposes.
 - ☒ I confirm that the information provided in the application is complete and accurate. I am aware that any incorrect information may result in refusal of a visa or cancellation of a visa issued at the State border crossing point of the Russian Federation.
 - ☒ I am aware of the conditions of entry into the Russian Federation, stay in the territory of the Russian Federation and exit from the Russian Federation with an e-visa.
 - ☒ I am aware that an e-visa does not guarantee the right for entry into the territory of the Russian Federation and I may be denied entry in cases provided for by Russian law. In case of a denied entry I will not claim compensation for any possible losses.

Save and submit

Then go to the page bottom, put four ticks and press

“Save and submit” button


After submitting the application form you will receive automatic messages about your application status as well as your confirmation that your application has been approved or denied.

Please, be advised that an e-visa does not guarantee the right for entry into the territory of the Russian Federation and you may be denied entry in cases provided for by Russian law.



МИНИСТЕРСТВО ИНОСТРАННЫХ ДЕЛ РОССИЙСКОЙ ФЕДЕРАЦИИ
КОНСУЛЬСКИЙ ДЕПАРТАМЕНТ
THE MINISTRY OF FOREIGN AFFAIRS OF THE RUSSIAN FEDERATION
CONSULAR DEPARTMENT

УВЕДОМЛЕНИЕ
О ВЫДАЧЕ ЭЛЕКТРОННОЙ ВИЗЫ
NOTIFICATION OF GRANTING AN E-VISA



Сведения о заявлении/ Application details

Номер заявления/ Application ID	12886-91964-41859
Дата регистрации/ Date of Application	30.05.2019г./ 30 May 2019

Электронная виза выдана/
This is to inform an e-visa issued to

Фамилия/ Surname	ФИДЛЕР/ FIDLER
Имя (имена)/ Given name(s)	АРТУР/ ARTUR
Дата рождения/ Date of birth	06.06.1984г./ 06 June 1984
Пол/ Sex	МУЖСКОЙ/ MALE
Гражданство/ Nationality	ГЕРМАНИЯ/ GERMANY
Номер документа, удостоверяющего личность/ Travel document number	123456789

Сведения о выданной электронной визе/ E-visa details

Срок действия электронной визы/ E-visa validity	с 01.06.2019г. по 30.06.2019г./ from 01 June 2019 until 30 June 2019
Для посещения территории/ To visit the territory	КАЛИНИНГРАДСКАЯ ОБЛАСТЬ/ KALININGRAD OBLAST
Срок пребывания (суток)/ Duration of stay (days)	8
Кратность электронной визы/ Number of Entries	ОДНОКРАТНАЯ/ SINGLE
Категория и тип электронной визы/ E-visa Category and type	ОБЫКНОВЕННАЯ ТУРИСТИЧЕСКАЯ/ COMMON TOURIST
Цель поездки/ Purpose of journey	ТУРИЗМ/ TOURIST
Номер решения о выдаче электронной визы/ E-visa grant decision number	DFA62B3B-C57D-4F47-911B-5A87643BFF4C
Дата решения о выдаче электронной визы/ E-visa grant decision date	30.05.2019г./ 30 May 2019
Идентификационный номер электронной визы/ E-visa ID	ЭКД3
Код верификации электронной визы/ E-visa Verification Code	D5515F50-9DB2-59C7-2CA6-3E96DAD573C9



Просьба иметь при себе настоящее уведомление и предъявить его транспортной компании для проверки наличия электронной визы.

Please bring this notification with you and show it to a transport company for a e-visa check.



Within 4 days, you will receive a notification of granting an E-visa or a notification that your application has been denied.

If you didn't receive any notification, then you can apply for an ordinary visa.

Print this notification and take with you. Please, show this notification along with your passport to the immigration officer.